# PREALGEBRA

6TH EDITION





BLAIR TOBEY SLATER CRAWFORD

# Algebra Topics Index

Algebra Topic	Sections
Evaluate algebraic expressions	1.2, 1.3, 1.6, 1.7, 2.2, 2.6, 8.2
Multiply algebraic expressions	1.4, 3.4, 6.2, 7.1, 7.5
Distributive Property	1.7, 2.6, 3.4, 6.2, 7.3, 7.5
Combine like terms	1.8, 2.6, 3.4, 6.1, 6.2, 7.1–7.3, 7.5, 8.2
Solve equations	1.8, 3.1–3.3, 4.6, 5.7, 7.1–7.5, 8.4, 8.7–8.9
Product Rule of Exponents	3.4, 5.1, 6.2
Quotient and Power Rules of Exponents	4.4, 5.1, 5.5
Simplify fractional expressions	4.3, 4.4, 5.1, 5.5
Add and subtract polynomials	6.1, 7.3, 7.5
Multiply polynomials	6.2
Factor out the Greatest Common Factor (GCF)	6.4
Graphing linear equations in two variables	9.3, 9.4

# Steps to Success Index

Study Skill	Section	Page
Finding a Study Partner	1.1	6
Preparing to Learn Algebra	1.1	9
Class Attendance and the Learning Cycle	1.3, 3.4	31,202
Previewing New Material	1.4	43
Time Management	1.5	51
Getting the Most from Your Study Time	1.6	59
Reviewing for an Exam	1.7	65
Improving Your Test-Taking Skills	1.8	74
The Day Before the Exam	1.9	83
Why Is the Math Coach Important?	2.1	109
When to Use a Calculator	2.2	124
Why Is Homework Necessary?	2.3, 5.6	133, 327
Preparing for an Exam	2.4	140
Re-evaluate Your Time Management Plan	2.5	145
Getting the Most from Your Homework	3.1	170
Seeking Assistance	3.2	179
Reading the Text	3.3	190
Taking Notes in Class	4.1	226
Problems with Accuracy	4.2	232
Success in Mathematics	4.4	247
Re-evalute Your Test-Taking Skills	4.5	255
Improving Your Success in Class	5.2	297
A Positive Attitude Toward Fractions	5.3	306
Keep Trying	5.7	333
Positive Thinking	6.2	356
Evaluating Your Study Habits	6.4	372
Preparing for Your Career	7.1	391
Mastering Word Problems	7.2	399
Preparing for the Final Exam	8.3	449
Learning Formulas and Definitions	10.3	585
Mastering Prealgebra Skills	10.7	615

This page intentionally left blank

# **Annotated Instructor's Edition**

# Prealgebra

Sixth Edition

# Jamie Blair

Orange Coast College Costa Mesa, California

# John Tobey

North Shore Community College Danvers, Massachusetts

# **Jeffrey Slater**

North Shore Community College Danvers, Massachusetts

# Jennifer Crawford

Normandale Community College Bloomington, Minnesota

# PEARSON

Boston Columbus Indianapolis New York San Francisco Amsterdam Cape Town Dubai London Madrid Milan Munich Paris Montréal Toronto Delhi Mexico City São Paulo Sydney Hong Kong Seoul Singapore Taipei Tokyo Editorial Director, Mathematics: Christine Hoag Editor in Chief: Michael Hirsch Editorial Assistant: Megan Tripp Development Editor: Elaine Page Project Management Team Lead: Christina Lepre Project Manager: Ron Hampton Program Management Team Lead: Karen Wernholm Program Manager: Beth Kaufman Interior Design: Tamara Newnam Interior Design Supervision/Cover Design: Barbara T. Atkinson Design Manager: Andrea Nix Manager, Course Production: Ruth Berry Senior Multimedia Producer: Vicki Drevfus Media Producer: Erica Lange Senior Marketing Manager: Rachel Ross Marketing Assistant: Alexandra Hibashi Senior Author Support/Technology Specialist: Joe Vetere Procurement Manager: Carol Melville Rights Manager: Gina Cheselka Rights Project Manager: Martha Shethar Production Management, Composition, and Art: Integra Cover Images: Illustration by Amy DeVoogd

Many of the designations used by manufacturers and sellers to distinguish their products are claimed as trademarks. Where those designations appear in this book, and Pearson Education was aware of a trademark claim, the designations have been printed in initial caps or all caps.

#### This work is solely for the use of instructors and administrators for the purpose of teaching courses and assessing student learning. Unauthorized dissemination, publication, or sale of the work, in whole or in part (including posting on the Internet) will destroy the integrity of the work and is strictly prohibited.

#### Library of Congress Cataloging-in-Publication Data

Prealgebra / Jamie Blair, Orange Coast College – 6th edition. pages cm ISBN 0-13-417901-3
Mathematics – Textbooks. I. Blair, Jamie. QA39.3.B43 2017 510-dc23 2015007592

Photo credits are located on page C-1 and represent an extension of this copyright.

Copyright: © 2017, 2012, 2009 Pearson Education, Inc.

All rights reserved. No part of this publication may be reproduced, stored in a retrieval system, or transmitted, in any form or by any means, electronic, mechanical, photocopying, recording, or otherwise, without the prior written permission of the publisher. Printed in the United States of America. For information on obtaining permission for use of material in this work, please submit a written request to Pearson Education, Inc., Rights and Contracts Department, 501 Boylston Street, Suite 900, Boston, MA 02116.

1 2 3 4 5 6 7 8 9 10-DOW-M-19 18 17 16 15

0-13-418769-5 (Annotated Instructor's Edition) 978-0-13-418769-3 (Annotated Instructor's Edition)

PEARSON

0-13-417901-3 (Student Edition paperback) 978-0-13-417901-8 (Student Edition paperback)

www.pearsonhighered.com

This book is dedicated to my husband, Jerry Blair, and my two children, Joe and Wendy. Their support and patience during the production of the text are greatly appreciated.

# Contents

# Preface x

CHAPTER 1 Whole Numbers and Introduction to Algebra 1

## Career Opportunities 1

- 1.1 Understanding Whole Numbers 2
- **1.2** Adding Whole Number Expressions 10
- **1.3** Subtracting Whole Number Expressions 22
- **1.4** Multiplying Whole Number Expressions 32
- **1.5** Dividing Whole Number Expressions 44
- **1.6** Exponents and the Order of Operations 55
- Use Math to Save Money 62
- **1.7** More on Algebraic Expressions 63
- **1.8** Introduction to Solving Linear Equations 68
- **1.9** Solving Applied Problems Using Several Operations 79

Career Exploration Problems 89 Chapter 1 Organizer 90 Chapter 1 Review Problems 94

How Am I Doing? Chapter 1 Test 99 Math Coach 101

# CHAPTER 2 Integers 103

Career Opportunities 103

2.1 Understanding Integers 104

- 2.2 Adding Integers 113
- **2.3** Subtracting Integers 125

Use Math to Save Money 134

- 2.4 Multiplying and Dividing Integers 135
- 2.5 The Order of Operations and Applications Involving Integers 144
- **2.6** Simplifying and Evaluating Algebraic Expressions 149

Career Exploration Problems 155 Chapter 2 Organizer 156

Chapter 2 Review Problems 158

How Am I Doing? Chapter 2 Test 161 Math Coach 163

## CHAPTER 3 Introduction to Equations and Algebraic Expressions 165

## Career Opportunities 165

- **3.1** Solving Equations of the Form x + a = c and x a = c 166
- **3.2** Solving Equations of the Form ax = c 175
- Use Math to Save Money 183
- **3.3** Equations and Geometric Formulas 184
- **3.4** Performing Operations with Exponents 197

Career Exploration Problems 206 Chapter 3 Organizer 207 Chapter 3 Review Problems 209 How Am I Doing? Chapter 3 Test 212 Math Coach 214 Cumulative Test for Chapters 1–3 216

## CHAPTER 4 Fractions, Ratio, and Proportion 218

- Career Opportunities 218
- 4.1 Factoring Whole Numbers 219
- 4.2 Understanding Fractions 227
- **4.3** Simplifying Fractional Expressions 235
- Use Math to Save Money 243
- **4.4** Simplifying Fractional Expressions with Exponents 244
- 4.5 Ratios and Rates 251
- **4.6** Proportions and Applications 260

Career Exploration Problems 271 Chapter 4 Organizer 272 Chapter 4 Review Problems 274 How Am I Doing? Chapter 4 Test 277 Math Coach 279

## CHAPTER 5 Operations on Fractional Expressions 281

## Career Opportunities 281

- 5.1 Multiplying and Dividing Fractional Expressions 282
- 5.2 Multiples and Least Common Multiples of Algebraic Expressions 293
- 5.3 Adding and Subtracting Fractional Expressions 300
- 5.4 Operations with Mixed Numbers 310
- Use Math to Save Money 319
- 5.5 Order of Operations and Complex Fractions 320
- 5.6 Solving Applied Problems Involving Fractions 325

5.7 Solving Equations of the Form  $\frac{x}{a} = c$  331

Career Exploration Problems 337 Chapter 5 Organizer 338 Chapter 5 Review Problems 340 How Am I Doing? Chapter 5 Test 342 Math Coach 344

# CHAPTER 6 Polynomials 346

## Career Opportunities 346

- 6.1 Adding and Subtracting Polynomials 347
- 6.2 Multiplying Polynomials 353
- Use Math to Save Money 360
- 6.3 Translating from English to Algebra 361
- 6.4 Factoring Using the Greatest Common Factor 369

Career Exploration Problems376Chapter 6 Organizer377Chapter 6 Review Problems378

How Am I Doing? Chapter 6 Test 380 Math Coach 382 Cumulative Test for Chapters 1–6 384

# CHAPTER 7 Solving Equations 386

## Career Opportunities 386

- 7.1 Solving Equations Using One Principle of Equality 387
- 7.2 Solving Equations Using More Than One Principle of Equality 396
- **7.3** Solving Equations with Parentheses 402

Use Math to Save Money 406

- viii Contents
- 7.4 Solving Equations with Fractions 407
- 7.5 Using Equations to Solve Applied Problems 411

Career Exploration Problems420Chapter 7 Organizer421Chapter 7 Review Problems423

How Am I Doing? Chapter 7 Test 425 Math Coach 426

### CHAPTER 8 Decimals and Percents 428

#### Career Opportunities 428

- 8.1 Understanding Decimal Fractions 429
- 8.2 Adding and Subtracting Decimal Expressions 437
- 8.3 Multiplying and Dividing Decimal Expressions 443
- **8.4** Solving Equations and Applied Problems Involving Decimals 453
- Use Math to Save Money 462
- 8.5 Estimating with Percents 463
- 8.6 Percents 468
- 8.7 Solving Percent Problems Using Equations 476
- 8.8 Solving Percent Problems Using Proportions 484
- 8.9 Solving Applied Problems Involving Percents 491

Career Exploration Problems 499 Chapter 8 Organizer 500 Chapter 8 Review Problems 503

How Am I Doing? Chapter 8 Test 507 Math Coach 509

## CHAPTER 9 Graphing and Statistics 511

Career Opportunities 511

- **9.1** Interpreting and Constructing Graphs 512
- 9.2 Mean, Median, and Mode 524
- Use Math to Save Money 531
- 9.3 The Rectangular Coordinate System 532
- 9.4 Linear Equations in Two Variables 542

Career Exploration Problems 552

Chapter 9 Organizer 553 Chapter 9 Review Problems 556

How Am I Doing? Chapter 9 Test 561 Math Coach 564

## CHAPTER 10 Measurement and Geometric Figures 566

#### Career Opportunities 566

- **10.1** Using Unit Fractions with U.S. and Metric Units 567
- **10.2** Converting Between the U.S. and Metric Systems 576
- 10.3 Angles 581
- Use Math to Save Money 590
- **10.4** Square Roots and the Pythagorean Theorem 591
- 10.5 The Circle 600
- 10.6 Volume 606
- 10.7 Similar Geometric Figures 612

Career Exploration Problems 619

Chapter 10 Organizer 620 Chapter 10 Review Problems 623 How Am I Doing? Chapter 10 Test 627

Math Coach 629

Practice Final Examination 631

Appendix A: Consumer Finance Applications A-1

- A.1 Determining the Best Deal When Purchasing a Vehicle A-1
- A.2 Balancing a Checking Account (in MyMathLab)

Appendix B: Introduction to U.S. and Metric Units of Measurement A-7 Appendix C: Scientific Calculators A-13

Appendix D: Additional Arithmetic Practice A-19

Appendix E: Congruent Triangles A-21

Solutions to Student Practice Problems SP-1

Answers to Selected Exercises SA-1

Subject Index I-1

Photo Credits C-1

Index of Applications (in MyMathLab)

# Preface

# TO THE INSTRUCTOR

Developmental mathematics course structures, trends, and dynamics continue to evolve and change, as **course redesign trends** continue to evolve and change, including the introduction of **new pathways-type courses.** Developmental mathematics instructors are increasingly challenged with helping their students navigate career-oriented math tracks (including non-STEM and STEM pathways), plus helping students think about selecting a major and work-force readiness. To help instructors on this front, with this revision of *Prealgebra*, you'll find a new emphasis on, and integration of, Career Explorations throughout the text and MyMathLab course.

Additionally, the program retains its hallmark characteristics that have always made the text so easy to learn and teach from, including its building-block organization. Each section is written to stand on its own, and every homework set is completely self-testing. Exercises are paired and graded and are of varying levels and types to ensure that all skills and concepts are covered. As a result, the text offers students an effective and proven learning program suitable for a variety of course formats-including lecture-based classes; computer-lab based or hybrid classes; discussion-oriented, activity-driven classes; modular and/or self-paced programs; and distance-learning, online programs.

We have visited and listened to teachers across the country and have incorporated a number of suggestions into this edition to help you with the particular learning-delivery system at your school. The following pages describe the key changes in this sixth edition.

# WHAT'S NEW IN THE SIXTH EDITION?

#### **New Career Explorations Interactions for Students**

Each chapter begins with a Career Opportunities feature that enables students to personally investigate possible future career options while putting the math into context. Students are asked simple, interactive questions prompting them to consider employment opportunities that perhaps they had never thought possible.

Then, the students are directed to the corresponding Career Exploration Problems where they can actually solve problems that help them visualize what work would be like in that career field. This feature opens up possibilities for personal success in future employment.

The Career Exploration Problems are also assignable in MyMathLab, allowing this feature to be seamlessly integrated with the technology. The problems help to foster active learning and better understanding of the math concepts.

#### New Guided Learning Videos



Faculty have asked for specific interactive videos that will clearly show each step of the key concepts of each chapter. With this revision, you'll find a new series of Guided Learning Videos that show in a powerful, interactive way how to solve the most important types of problems contained in each chapter. For student ease, icons throughout the text indicate where the videos are available. The eText is clickable, opening the videos on the spot. Plus, a new Video Workbook with the Math Coach allows students to take notes and practice by studying and solving problems.

#### Expanded Video Program

In addition to the new Guided Learning Videos with icons throughout the text, objective-level video clips have also been added to the MyMathLab course, also with accompanying icons throughout the text. These video additions expand upon an already complete video lecture series available in MyMathLab. Students and instructors will also find complete Section Lecture Videos, Math Coach Videos, and Chapter Test Prep Videos.

- The Math Coach has been expanded within the MyMathLab course, with even more stepped-out, guided Math Coach problems assignable in MyMathLab. Within the text, following each Chapter Test, the Math Coach provides students with a personal office-hour experience by walking them through some helpful hints to keep them from making common errors on test problems. For additional help, students can also watch the authors work through these problems on the accompanying Math Coach videos in the MyMathLab course. Instructors can also assign the Math Coach problems in MyMathLab and use the companion *Video Workbook with the Math Coach* for additional practice and to serve as the foundation for a course notebook.
- Fifteen percent of the exercises throughout the text have been refreshed.
- Real-world application problems have been updated throughout the text.
- New Use Math to Save Money Animations have been added to the MyMathLab course. The animations expand upon a favorite feature from the text, allowing students to put the math they just learned into context. These newly created animations are set to music and depict real-life scenarios and real-life people using math to cut costs and spend less. To ensure that students watch and understand the animations, there are accompanying Use Math to Save Money homework assignments available in MyMathLab, which are prebuilt for instructor convenience.

Additionally, we've created an even stronger connection between the approach that is used to teach the concepts in the text, and the media assets and assignable exercises within the accompanying MyMathLab course.

To make sure you and your students are getting the most out of the text *and* the MyMathLab course, see the following MyMathLab feature descriptions.

#### BREAK THROUGH To improving results

# Get the most out of MyMathLab®



MyMathLab is the world's leading online resource for teaching and learning mathematics. MyMathLab helps students and instructors improve results and provides engaging experiences and personalized learning for each student so learning can happen in any environment. Plus, MyMathLab offers flexible and time-saving course-management features to allow instructors to easily manage their classes while remaining in complete control, regardless of course format.

# Personalized Support for Students

- MyMathLab comes with many learning resources–eText, animations, videos, and more–all designed to support your students as they progress through their course.
- The Adaptive Study Plan acts as a personal tutor, updating in real time based on student performance to provide personalized recommendations on what to work on next.
   With the new Companion Study Plan assignments, instructors can now assign the Study Plan as a prerequisite to a test or quiz, helping to guide students through concepts they need to master.
- Personalized Homework allows instructors to create homework assignments tailored to each student's specific needs by focusing on just the topics students have not yet mastered.

Used by nearly 4 million students each year, the MyMathLab and MyStatLab family of products delivers consistent, measurable gains in student learning outcomes, retention, and subsequent course success.

## www.mymathlab.com

# Resources for Success

# MyMathLab<sup>®</sup> Online Course


# Prealgebra by Blair/Tobey/Slater/Crawford

(access code required)

MyMathLab is available to accompany Pearson's market-leading text offerings. To give students a consistent tone, voice, and teaching method, each text's tone and approach are tightly integrated throughout the accompanying MyMathLab course, making learning the material as seamless as possible.

#### New Career Explorations Interactions

A new integration of Career Explorations has been added throughout the text and MyMathLab course in an interactive format that engages students and gets them thinking about future career possibilities. Each chapter starts with a **Career Opportunities** feature that puts the math into context and ends with multiple **Career Exploration Problems** that are also assignable in MyMathLab!





#### New Guided Learning Videos, Objective-Level Video Clips, and Video Workbook

New Guided Learning Videos show in a powerful, interactive way how to solve the most important types of problems in each chapter. Icons throughout the text indicate where videos are available. The eText is clickable, opening videos on the spot. Plus, a new Video Workbook with the Math Coach ties it all together and provides opportunity for extra practice.

#### New Use Math to Save Money Animations

These newly created animations, which have been added to the MyMathLab course, are set to music and depict real-life scenarios and real-life people using math to cut costs and spend less. Accompanying Use Math to Save Money homework assignments are available in MyMathLab to help further students' understanding.



## www.mymathlab.com

# **Resources for Success**

With MyMathLab, students and instructors get a robust course-delivery system, the full Blair/Tobey/Slater/Crawford eText, and many assignable exercises and media assets. Additionally, MyMathLab also houses these additional instructor and student resources, making the entire set of resources available in one easy-to-access online location.

# Instructor Resources

#### Annotated Instructor's Edition

This version of the text includes answers to all exercises presented in the book, as well as helpful teaching tips. This resource is available as a hardcopy textbook that you can request through your Pearson sales representative.

#### Learning Catalytics<sup>™</sup> Integration

Generate class discussion, guide your lecture, and promote peer-to-peer learning with real-time analytics. MyMathLab now provides Learning Catalytics—an interactive student-response tool that uses students' smartphones, tablets, or laptops to engage them in more sophisticated tasks and thinking.

Instructors can

- Pose a variety of open-ended questions that help students develop critical-thinking skills.
- Monitor responses to find out where students are struggling.
- Use real-time data to adjust instructional strategy and try other ways of engaging students during class.
- Manage student interactions by automatically grouping students for discussion, teamwork, and peer-to-peer learning.

#### Instructor's Solutions Manual

The Instructor's Solutions Manual is available for download from the Pearson Instructor's Resource Center, or within the MyMathLab course, and includes detailed step-by-step solutions to the even-numbered section exercises as well as solutions to every exercise (odd and even) in the Classroom Quiz, mid-chapter reviews, chapter reviews, chapter tests, cumulative tests, and practice final.

# Instructor's Resource Manual with Tests and Mini Lectures

Also available for download from the Pearson Instructor's Resource Center, and within the MyMathLab course, the *Instructor's Resource Manual* includes a mini lecture for each text section, two short group activities per chapter, three forms of additional practice exercises, two pretests, six tests, and two final exams for every chapter, both free response and multiple choice, as well as two cumulative tests for every even numbered chapter. The *Instructor's Resource Manual* also contains the answers to all items.

#### **PowerPoint Lecture Slides**

Available through www.pearsonhighered.com and in MyMathLab, these fully editable lecture slides include definitions, key concepts, and examples for use in a lecture setting.

#### TestGen

TestGen<sup>®</sup> (www.pearsoned.com/testgen) enables instructors to build, edit, print, and administer tests using a computerized bank of questions developed to cover all the objectives of the text. TestGen is algorithmically based, allowing instructors to create multiple but equivalent versions of the same question or test with the click of a button. Instructors can also modify test bank questions or add new questions. The software and test bank are available for download from Pearson's Instructor Resource Center.

# Student Resources

#### Student Solutions Manual

The Student Solutions Manual provides worked-out solutions to all odd-numbered section exercises, even and odd exercises in the Quick Quiz, mid-chapter reviews, chapter reviews, chapter tests, Math Coach, and cumulative reviews. Instructors have the option to make an electronic version available to students within the MyMathLab course, or students can purchase it separately in printed form.

# New Video Workbook with the Math Coach

The new Video Workbook with the Math Coach expands upon the popular Math Coach workbook format and is correlated with the videos to serve as a video note-taking and practice guide for students. It is available to students in electronic form within the MyMathLab course, and students can also purchase it separately in printed form.

#### Student Success Module in MyMathLab

This new interactive module is available in the left-hand navigation of MyMathLab and includes videos, activities, and post-tests for these three student-success areas:

- Math-Reading Connections, including topics such as "Using Word Clues" and "Looking for Patterns."
- **Study Skills,** including topics such as "Time Management" and "Preparing for and Taking Exams."
- College Success, including topics such as "College Transition" and "Online Learning."

Instructors can assign these videos and/or activities as media assignments, along with prebuilt post-tests to make sure students learn and understand how to improve their skills in these areas. Instructors can integrate these assignments with their traditional MyMathLab homework assignments to incorporate student success topics into their course, as they deem appropriate.

#### www.mymathlab.com

# CHAPTER -

# Whole Numbers and Introduction to Algebra

CAREER OPPORTUNITIES Energy Consultant, Entertainment and Travel Advisor

Have you ever wanted to work in the travel industry, planning trips and excursions? Are you interested in energy conservation? An energy consultant is one of the many jobs in this field. With the cost of energy on the rise, energy consultants can come up with plans to lower home and business energy bills, thus saving a lot of money.

Learn more about travel and energy conservation industries in the Career Exploration Problems on page **89**.

# (1.1) Understanding Whole Numbers Image with the second second

#### Student Learning Objectives

After studying this section, you will be able to:

- Understand place values of whole numbers.
   Write whole numbers in expanded notation.
- 3 Write word names for whole numbers.
- 4 Use inequality symbols with whole numbers.
- 5 Round whole numbers. () (Characteristics)

Often we learn a new concept in stages. First comes learning the new *terms* and basic assumptions. Then we have to master the *reasoning*, or logic, behind the new concept. This often goes hand in hand with learning a *method* for using the idea. Finally, we can move quickly with a *shortcut*.

For example, in the study of stock investments, before tackling the question "What is my profit from this stock transaction?" you must learn the meaning of such terms as *stock, profit, loss*, and *commission*. Next, you must understand how stocks work (reasoning/logic) so that you can learn the method for calculating your profit. After you master this concept, you can quickly answer many similar questions using shortcuts.

In this book, watch your understanding of mathematics grow through this same process. In the first chapter we review the whole numbers, emphasizing *concepts*, not shortcuts. Do not skip this review even if you feel you have mastered the material since understanding each stage of the concepts is crucial to learning algebra. With a little patience in looking at the terms, reasoning, and step-by-step methods, you'll find that your understanding of whole numbers has deepened, preparing you to learn algebra.

#### 1 Understanding Place Values of Whole Numbers 🌔

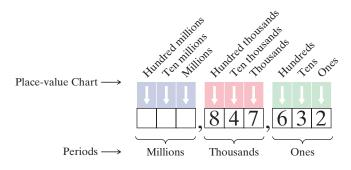
We use a set of numbers called whole numbers to count a number of objects.

The whole numbers are as follows: 0, 1, 2, 3, 4, 5, 6, 7, 8, 9, 10, 11, 12, 13, 14, 15, 16, ...

There is no largest whole number. The three dots ... indicate that the set of whole numbers goes on forever. The numbers 0, 1, 2, 3, 4, 5, 6, 7, 8, and 9 are called **digits.** The *position* or *placement* of the digit in a number tells the *value* of the digit. For this reason, our number system is called a **place-value system.** For example, look at the following three numbers.

- 632 The "6" means 6 hundreds (600).
- 61 The "6" means 6 tens (60).
- 6 The "6" means 6 ones (6).

To illustrate the values of the digits in a number, we can use the following place-value chart. Consider the number 847,632, which is entered on the chart.



The digit 8 is in the hundred thousands place. The digit 4 is in the ten thousands place. The digit 7 is in the thousands place. The digit 6 is in the hundreds place. The digit 3 is in the tens place. The digit 2 is in the ones place.

When we write very large numbers, we place a comma after every group of three digits, moving from right to left. These three-digit groups are called **periods.** It is usually agreed that four-digit numbers do not have a comma, but numbers with five or more digits do.

<b>Example 1</b> In the number 57	3,025:
(a) In what place is the digit 7	? <b>(b)</b> In what place is the digit 0?
Solution	
(a) 5 <mark>7</mark> 3,025	<b>(b)</b> 573, 0 25
1	1
ten thousands	hundreds
Student Practice 1	In the number 3,502,781:
(a) In what place is the digit 5	?
(b) In what place is the digit 0	?

#### 2 Writing Whole Numbers in Expanded Notation ()

We sometimes write numbers in **expanded notation** to emphasize place value. The number 47,632 can be written in expanded notation as follows:

40,000	+	7000	+	600	+	30	+	2
4 ten thousands	+	7 thousands	+	6 hundreds	+	3 tens	+	2 ones

**Example 2** Write 1,340,765 in expanded notation.

#### **Solution**

Ţ

We write 1 followed by a zero for each of the remaining digits.

We write 1,340,765 as 1,000,000 + 300,000 + 40,000 + 700 + 60 + 5

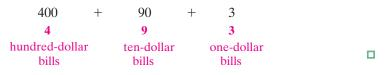
We continue in this manner for each digit.

Since there is a zero in the thousands place, we do not write it as part of the sum.

**Student Practice 2** Write 2,507,235 in expanded notation.

**Example 3** Jon withdraws \$493 from his account. He requests the minimum number of bills in one-, ten-, and hundred-dollar bills. Describe the quantity of each denomination of bills the teller must give Jon.

**Solution** If we write \$493 in expanded notation, we can easily describe the denominations needed.



**Student Practice 3** Christina withdraws \$582 from her account. She requests the minimum number of bills in one-, ten-, and hundred-dollar bills. Describe the quantity of each denomination of bills the teller must give Christina.

#### **Understanding the Concept**

**The Number Zero** Not all number systems have a zero. The Roman numeral system does not. In our place-value system the zero is necessary so that we can write a number such as 308. By putting a zero in the tens place, we indicate that there are zero tens. Without a zero symbol we would not be able to indicate this. For example, 38 has a different value than 308. The number 38 means three *tens* and eight ones, while 308 means three *hundreds* and eight ones. In this case, we use *zero* as a **place-holder.** It holds a position and shows that there is no other digit in that place.

#### 3 Writing Word Names for Whole Numbers ()

*Sixteen, twenty-one*, and *four hundred five* are **word names** for the numbers 16, 21, and 405. We use a hyphen between words when we write a two-digit number greater than twenty. To write a word name, start from the left. Name the number in each period, followed by the name of the period, and a comma. The last period name, "ones," is not used.

**Example 4** Write the word name for each number.

**(a)** 2135

**(b)** 300,460

**Solution** Look at the place-value chart on page 2 if you need help identifying the period.

(a) 2135 The number begins with 2 in the *thousands* place. The word name is two *thousand*, one hundred thirty-five.

#### We use a hyphen here.


(b) 300,460 The number begins with 3 in the *hundred thousands* place. Three *hundred thousand*, four hundred sixty

We place a comma here to match the comma in the number.

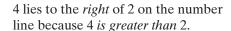
Student Practice 4	Write the word name for each number.
<b>(a)</b> 4006	<b>(b)</b> 1,220,032

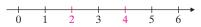
#### 4 Using Inequality Symbols with Whole Numbers ()

It is often helpful to draw pictures and graphs to help us visualize a mathematical concept. A **number line** is often used for whole numbers. The following number line has a point matched with zero and with each whole number. Each number is equally spaced, and the " $\rightarrow$ " arrow at the right end indicates that the numbers go on forever. The numbers on the line increase from left to right.



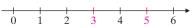
If one number lies to the *right* of a second number on the number line, it *is greater than* that number.





A number *is less than* a given number if it lies to the *left* of that number on the number line.

3 lies to the *left* of 5 on the number line because 3 *is less than* 5.



The symbol > means *is greater than*, and the symbol < means *is less than*. Thus we can write



The symbols < and > are called **inequality symbols.** The statements 4 > 2 and 2 < 4 are both correct. Note that the inequality symbol always points to the smaller number.

**CAUTION:** We should not use the word *and* in the word names for whole numbers. Although we may hear the phrase "three hundred and two" for the number 302, it is not technically correct. As we will see later in the book, we use the word *and* for the decimal point when using decimal notation.

<b>Example 5</b> Replace each question mark with the inequality symbol < or >.							
<b>(a)</b> 1 ? 6	<b>(b)</b> 8?7	(c) 4?9	( <b>d</b> ) 9?4				
Solution							
(a) 1 < 6 ↓	(b) 8 > 7 ↓	(c) $4 < 9$	(d) $9 > 4$				
1 is less than 6.	8 is greater than 7.	4 is less than 9.	9 is greater than 4. $\Box$				
<b>Student Pr</b> symbol < or >.	ractice 5 Replace e	each question mark w	ith the inequality				
(a) 3?2	<b>(b)</b> 6?8	(c) 1?7	(d) 7 ? 1				

**Example 6** Rewrite using numbers and an inequality symbol.

(a) Five is less than eight.			(b) Nine is greater than four.						
Solut	tion	l							
<b>(a)</b> F	ive <i>i</i> .	s less the	<i>an</i> eight.		<b>(b)</b>	Nine i	s greater t	<i>han</i> four.	
	Ļ	$\downarrow$	$\downarrow$			$\downarrow$	$\downarrow$	$\downarrow$	
	5	<	8			9	>	4	
Reme	embe	er, the ir	nequality syr	nbol alwa	ys poin	ts to tl	he smaller	number.	6
	St	udent	Practice 6	Rewrite	using 1	numbe	rs and an	inequality sy	mbol.

## 5 Rounding Whole Numbers () GUIDED

We often approximate the values of numbers when it is not necessary to know the exact values. These approximations are easier to use and remember. For example, if our hotel bill was \$82.00, we might say that we spent about \$80. If a car cost \$14,792, we would probably say that it cost approximately \$15,000.

Why did we approximate the price of the car at \$15,000 and not \$14,000? To understand why, let's look at the number line.

The number 14,792 is closer to 15,000 than to 14,000, so we approximate the cost of the car at \$15,000.

It would also be correct to approximate the cost at \$14,800 or \$14,790, since each of these values is close to 14,792 on the number line. How do we know which approximation to use? We specify how accurate we would like our approximation to be. **Rounding** is a process that approximates a number to a specific **round-off place** (ones, tens, hundreds, . . . ). *Thus the value obtained when rounding depends on how accurate we would like our approximation to be*. To illustrate, we round the price of the car discussed above to the thousands and to the hundreds place.

14,792 rounded to the nearest *thousand* is 15,000. The *round-off place* is thousands. 14,792 rounded to the nearest *hundred* is 14,800. The *round-off place* is hundreds.

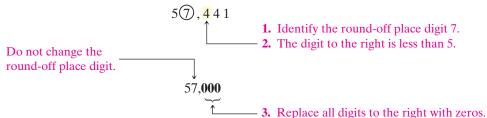
We can use the following set of rules instead of a number line to round whole numbers.

#### **PROCEDURE TO ROUND A WHOLE NUMBER**

- 1. Identify the round-off place digit.
- 2. If the digit to the *right* of the round-off place digit is:
  - (a) Less than 5, do not change the round-off place digit.
  - (b) 5 or more, increase the round-off place digit by 1.
- 3. Replace all digits to the *right* of the round-off place digit with zeros.

**Example 7** Round 57,441 to the nearest thousand.

**Solution** The round-off place digit is in the thousands place.

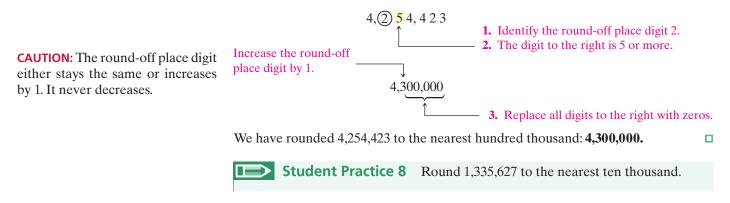


We have rounded 57,441 to the nearest thousand: **57,000.** This means that 57,441 is closer to 57,000 than to 58,000.

**Student Practice 7** Round 34,627 to the nearest hundred.

**Example 8** Round 4,254,423 to the nearest hundred thousand.

**Solution** The round-off place digit is in the hundred thousands place.



## STEPS TO SUCCESS Finding a Study Partner

Attempt to make a friend in your class and become study partners. You may find that you enjoy sitting together and drawing support and encouragement from each other. You must not depend on a friend or fellow student to tutor you, do your work for you, or in any way be responsible for your learning. However, you will learn from each other as you seek to master the course. Studying with a friend and comparing notes, methods, and solutions can be very helpful. And it makes learning mathematics a lot more fun!

#### Making it personal:

1. Exchange contact information with someone in class so you can contact each other whenever you are having difficulty with your studying.

Name of study partner: \_\_\_\_\_\_ Phone number: \_\_\_\_\_\_ E-mail address: \_\_\_\_\_\_

Set up convenient times to study together on a regular basis, to do homework, and to review for exams.
 Day and time you and your partner will meet:

Day \_\_\_\_\_ Time \_\_\_\_\_

# (1.1) Exercises MyMathLab<sup>®</sup>

#### Verbal and Writing Skills, Exercises 1–8

**1.** Write the word name for 2. Write in words. (a) 6 > 3**(a)** 76. **(b)** 706. **(b)** 3 < 6 (c) 7006. (c) What can you say about parts (a) and (b)? (d) What is the place value of the digit 0 in the number seven hundred sixty? 3. In the number 9865: **4.** In the number 46,362: (a) In what place is the digit 8? (a) In what place is the digit 4? (b) In what place is the digit 5? (b) In what place is the digit 3? 5. In the number 754,310: **6.** In the number 839,400: (a) In what place is the digit 4? (a) In what place is the digit 8? (b) In what place is the digit 7? (b) In what place is the digit 3? 7. In the number 1.284.073: 8. In the number 3,098,269: (a) In what place is the digit 1? (a) In what place is the digit 0? (b) In what place is the digit 0? (b) In what place is the digit 8? Write in expanded notation. **9.** 5876 **10.** 7632 **11.** 4921 12. 3562 **13.** 867,301 **14.** 913,045 15. Damian withdraws \$562 from his account. He re-16. Erin withdraws \$274 from her account. She requests quests the minimum number of bills in one-, ten-, and the minimum number of bills in one-, ten-, and hundred-dollar bills. Describe the quantity of each hundred-dollar bills. Describe the quantity of each denomination of bills the teller must give Damian. denomination of bills the teller must give Erin.

**18.** Describe the denominations of bills for \$96:

(a) Using only ten- and one-dollar bills.

(b) Using tens, fives, and only 1 one-dollar bill.

- **17.** Describe the denominations of bills for \$46:
  - (a) Using only ten- and one-dollar bills.
  - (b) Using tens, fives, and only 1 one-dollar bill.
- Write a word name for each number.

**19.** 6079 **20.** 4032

**21.** 86,491 **22.** 33,224

- 8 Chapter 1 Whole Numbers and Introduction to Algebra
- **23.** Fill in the check with the amount \$672.

James Hunt		
4 Platt St.		2824
Mapleville, RI 02839	DATE	20
PAY to the ORDER of Hampton Apartments		\$
		DOLLARS
Mason Bank Rhode Island		
мемо !\$800520!\$ 55202205!" 2824		

Replace each question mark with the inequality symbol < or >.

- **25.** 5?7 **26.** 3?1 **27.** 6?8 **28.** 9?6 31. 9?0 **29.** 13 ? 10 **30.** 9?11 **32.** 0 ? 9 **33.** 2131 ? 1909 **34.** 3010 ? 3210 **35.** 52,647 ? 616,000 **36.** 101,351 ? 101,251 Rewrite using numbers and an inequality symbol. **37.** Five is greater than two. **38.** Seven is less than ten. **39.** Two is less than five. **40.** Ten is greater than seven. Round to the nearest ten. **41.** 45 **42.** 85 **43.** 661 **44.** 123 Round to the nearest hundred. **45.** 63.854 **46.** 12,790 **47.** 823.042 48. 701,529 Round to the nearest thousand. **49.** 38,431 **50.** 56,212 Round to the nearest hundred thousand. 53. 5,254,423 54. 1,395,999 57. The Moon The average distance from the moon to
- the earth is 238,900 miles. Round this number to the nearest ten thousand.

Mixed Practice Automobile Prices The table lists the 2015 sticker prices on some popular vehicles. Use this table to answer exercises 59–62.



60. Dodge Grand Caravan ? Dodge Charger

Replace the question mark with an inequality symbol to indicate the relationship between the prices of the vehicles.

59. Ford Expedition XLT ? Ford Supercab XLT

Round each vehicle's MSRP to the nearest thousand.

61. Dodge Charger

#### **One Step Further** *Round to the nearest hundred.*

**63.** 16,962

**24.** Fill in the check with the amount \$379.

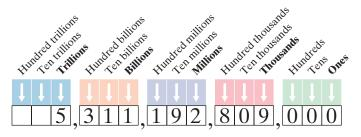
Ellen Font 22 Rose Place		2520
Garden Grove, CA 92641	DATE	20
PAY to the ORDER of <u>Atlas Insurance</u>		\$
		DOLLARS
Mason Bank California		
мемо '\$800520': 55202205"	2520	

	,			,			
51.	143,526		52.	312,54	40		
55.	9,007,601		56.	3,116,	,201		
58.	<b>3.</b> <i>Profit</i> Larson Construction calculated an end-of- year profit of \$212,875. Round \$212,875 to the near- est ten thousand.						
Тур	e of Automobile	)		20	15 MSRP		
For	rd Expedition XLT				\$47,295		
For	rd Supercab XLT			9	\$34,775		
Do	dge Charger		6		\$32,106		
Do	dao Grand Caravar				\$30 730		

**64.** 44,972

Very large numbers are used in some disciplines to measure quantities, such as distance in astronomy and the national debt in macroeconomics. We can extend the place-value chart to include these large numbers.

- **65.** Write 5,311,192,809,000 using the word name.
- **66.** Round 5,311,192,809,000 to the nearest million.



**To Think About** Sometimes to get an approximation we must round to the nearest unit, such as a foot, yard, hour, or minute.

- **67.** *Train Travel Time* A train takes 3 hours and 50 minutes to reach its destination. Approximately how many hours does the trip take?
- **69.** *Fence Measurements* The Nguyens' backyard has a fence around it that measures 123 feet 5 inches. Approximately how many feet of fencing do the Nguyens have?
- **68.** *Automobile Travel Time* An automobile trip takes 5 hours and 40 minutes. Approximately how many hours does the drive take?
- **70.** *Yardage Measurements* Jessica has 15 yards 4 inches of material. Approximately how many yards of material does Jessica have?

#### Quick Quiz 1.1

- 1. Write 6402 in expanded notation.
- **3.** Round 154,572 to
  - (a) the nearest ten thousand
  - (b) the nearest hundred

**2.** Replace each question mark with the appropriate symbol < or >.

**(b)** 15 ? 10

- **(a)** 0 ? 10
- **4. Concept Check** Explain how to round 8937 to the nearest hundred.

## STEPS TO SUCCESS Preparing to Learn Algebra

People often learn arithmetic by memorizing facts and properties without understanding why the facts are true or what the properties mean. Learning strictly by memorization can cause problems. For example:

- Many of the shortcuts in arithmetic do not work in algebra.
- Memorizing does not help one develop reasoning and logic skills, which are essential to understanding algebra concepts.
- Memorization can eventually cause *memory overload*. Trying to remember a collection of unrelated facts can cause you to become *anxious* and *discouraged*.

#### Helpful Hints to Learn Concepts and Avoid Memory Overload

**Do not skip familiar arithmetic topics.** The explanation may be different because it emphasizes teaching *why*, not *memorization*.

**Be patient and keep trying.** If you don't understand a concept the first time, you may see why it works once you work through the exercises.

**Read all the Understanding the Concept boxes in the book.** The information and exercises will help you learn concepts and avoid memory overload.

**Making it personal:** Write in words why the commutative property of addition reduces the amount of memorization necessary to learn addition facts.